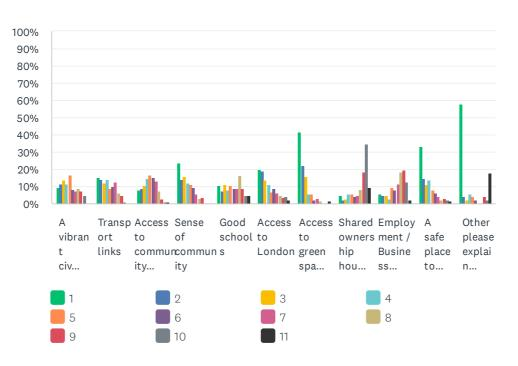
Q1 What do you like the most about living in Staplehurst:Click on the arrows to rank your choices in order of personal preference, where the lowest number is the most important to you. E.g. '1' = most important, '2' = second most important, etc.



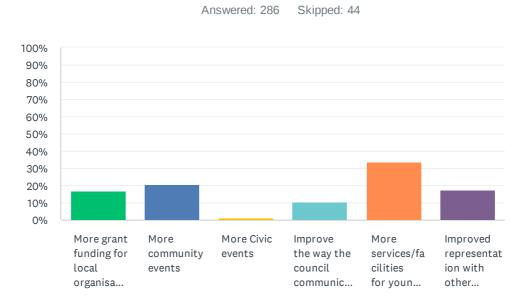
Answered: 330 Skipped: 0

| | 1 | 2 | 3 | 4 | 5 | 6 | 7 | 8 | 9 | 10 | 11 |
|--|---------------|--------------|--------------|--------------|--------------|--------------|--------------|--------------|--------------|--------------|-------------|
| A vibrant civic centre with a good range of shops and hospitality | 9.39% 23 | 11.43% 28 | 13.88% 34 | 11.84% 29 | 16.73% 41 | 8.16% 20 | 7.35% 18 | 8.98% 22 | 7.35% 18 | 4.90% 12 | 0.00% |
| Transport links | 15.38% 40 | 14.23% 37 | 11.92% 31 | 14.23% 37 | 8.85% 23 | 10.00% 26 | 12.69% 33 | 6.15% 16 | 4.62% 12 | 1.15% 3 | 0.77% ; |
| Access to community facilities | 8.10% 20 | 8.91% 22 | 10.53% 26 | 14.98% 37 | 17.00% 42 | 15.38% 38 | 13.36% 33 | 7.29% 18 | 2.83% 7 | 0.81% 2 | 0.81% |
| Sense of community | 23.79% 64 | 14.13% 38 | 15.61% 42 | 11.90% 32 | 11.15% 30 | 9.29% 25 | 5.58% 15 | 3.35% 9 | 3.72% 10 | 0.74% 2 | 0.74% |
| Good schools | 10.36% 23 | 7.21% 16 | 11.26% 25 | 8.11% 18 | 10.36% 23 | 9.01% 20 | 9.01% 20 | 16.22% 36 | 9.01% 20 | 4.50% 10 | 4.95% 1. |
| Access to London | 19.78% 55 | 19.06% 53 | 13.67% 38 | 10.79% 30 | 6.83% 19 | 8.99% 25 | 6.12% 17 | 4.68% 13 | 3.60% 10 | 4.32% 12 | 2.16% |
| Access to green spaces / open countryside | 41.72% 126 | 22.19% 67 | 15.56% 47 | 5.96% 18 | 5.63% 17 | 2.32% 7 | 2.98% 9 | 1.32% 4 | 0.66% 2 | 0.33% 1 | 1.32% |
| Shared ownership housing (affordable) | 4.61% 10 | 1.84% 4 | 2.76% 6 | 5.53% 12 | 5.53% 12 | 4.15% 9 | 4.61% 10 | 8.29% 18 | 18.43% 40 | 34.56% 75 | 9.68% 2: |
| Employment / Business opportunities | 5.91% 13 | 5.00% 11 | 5.00% 11 | 2.73% 6 | 9.55% 21 | 7.73% 17 | 11.36% 25 | 18.18% 40 | 19.55% 43 | 12.73% 28 | 2.27% t |
| A safe place to live and work | 33.33% 89 | 14.98% 40 | 11.24% 30 | 13.86% 37 | 7.87% 21 | 6.37% 17 | 4.12% 11 | 1.87% 5 | 3.00% 8 | 1.87% 5 | 1.50% |
| Other please explain below | 58.00% 29 | 4.00% 2 | 2.00% 1 | 6.00% 3 | 4.00% 2 | 2.00% 1 | 0.00% | 0.00% | 4.00% 2 | 2.00% 1 | 18.00% |

Q2 Thinking about the community facilities and services are there any you think Staplehurst Parish Council could provide:

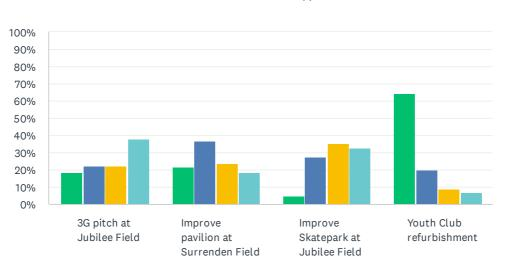
> swimming pool leisure facilities shops provision community centre use hall Evening space older road social gym public local Sports centre activities young people sports GP community children Better new facilities events groups great parking Leisure centre village schools village centre classes centre None people adults village hall Improve youth paths etc car parking access

Q3 What ONE thing do you think Staplehurst Parish Council could be doing better? Please choose one from the list.



ANSWER CHOICES RESPONSES 16.78% 48 More grant funding for local organisations 20.63% 59 More community events 1.05% 3 More Civic events 10.49% 30 Improve the way the council communicates. 33.57% 96 More services/facilities for young people 17.48% 50 Improved representation with other levels of government TOTAL 286

Q4 Staplehurst Parish Council aims to complete the following projects in the next four years. Please place them in priority order with the most important as 1 and the second as 2 etc.



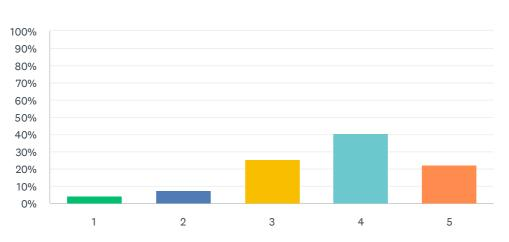
Answered: 282 Skipped: 48

| 1 | 2 | | 3 | 4 | | |
|-------------------------------------|---------------|--------------|--------------|--------------|-------|------------------|
| | 1 | 2 | 3 | 4 | TOTAL | WEIGHTED AVERAGE |
| 3G pitch at Jubilee Field | 18.22% 45 | 21.86% 54 | 21.86% 54 | 38.06% 94 | 247 | 2.80 |
| Improve pavilion at Surrenden Field | 21.32% 55 | 36.82% 95 | 23.64% 61 | 18.22% 47 | 258 | 2.39 |
| Improve Skatepark at Jubilee Field | 4.49% 11 | 27.35% 67 | 35.51% 87 | 32.65% 80 | 245 | 2.96 |
| Youth Club refurbishment | 64.00% 176 | 20.00% 55 | 9.09% 25 | 6.91% 19 | 275 | 1.59 |

Q4 Staplehurst Parish Council aims to complete the following projects in the next four years. Please place them in priority order with the most important as 1 and the second as 2 etc.

> centre community centre need sports hall enough new gym people facilities walking area youth Improve field USE working park sports village Sort Village Centre young people better Youth Club community Village Hall

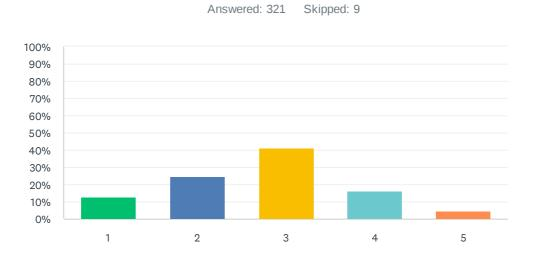
Q5 From what you know about the work your Parish Council does, how would you rate the job Staplehurst Parish Council (SPC) does for our community?



Answered: 319 Skipped: 11

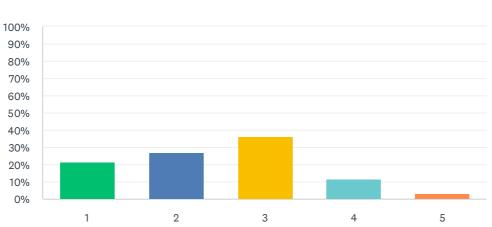
| ANSWER CHOICES | RESPONSES |
|----------------|------------|
| 1 | 4.39% 14 |
| 2 | 7.52% 24 |
| 3 | 25.08% 80 |
| 4 | 40.75% 130 |
| 5 | 22.26% 71 |
| TOTAL | 319 |

Q6 From what you know about the work Maidstone Borough Council (MBC) does, how would you rate the job they do for our community?



| ANSWER CHOICES | RESPONSES |
|----------------|------------|
| 1 | 12.77% 41 |
| 2 | 24.92% 80 |
| 3 | 40.81% 131 |
| 4 | 16.51% 53 |
| 5 | 4.98% 16 |
| TOTAL | 321 |

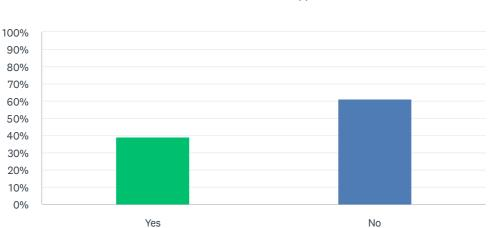
Q7 From what you know about the work Kent County Council (KCC) does, how would you rate the job they do for our community?



Answered: 316 Skipped: 14

| ANSWER CHOICES | RESPONSES | |
|----------------|------------|---|
| 1 | 21.84% 65 | 9 |
| 2 | 26.90% 85 | 5 |
| 3 | 36.39% 115 | 5 |
| 4 | 11.71% 37 | 7 |
| 5 | 3.16% 10 | 0 |
| TOTAL | 316 | 6 |

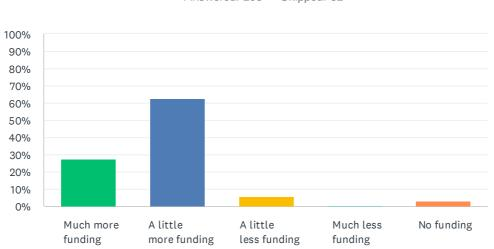
Q8 Staplehurst Parish Council offers community grants which can be accessed by local organisations within the Parish. Were you aware that community grants were available from the Parish Council?



Answered: 322 Skipped: 8

| ANSWER CHOICES | RESPONSES | |
|----------------|-----------|-----|
| Yes | 39.13% | 126 |
| No | 60.87% | 196 |
| TOTAL | | 322 |

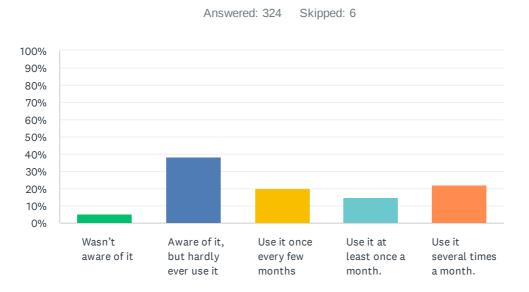
Q9 In 2024/25, Staplehurst Parish Council has set aside grant funds of £3,200. Thinking about the amount of grant funding, do you think the council should provide grant funding to local organisations?



RESPONSES **ANSWER CHOICES** 27.52% 82 Much more funding 62.75% 187 A little more funding 6.04% 18 A little less funding 0.67% 2 Much less funding 3.02% 9 No funding TOTAL 298

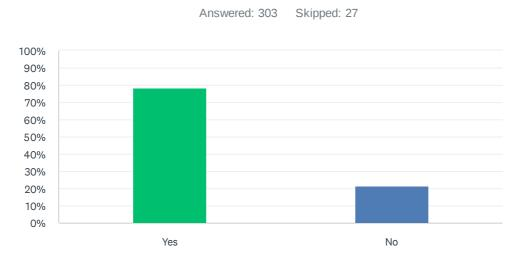
Answered: 298 Skipped: 32

Q10 Staplehurst Parish Council manages Surrenden Field. How often do you make use of Surrenden Field?



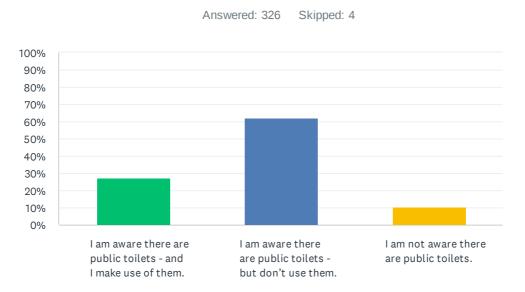
| ANSWER CHOICES | RESPONSES |
|-------------------------------------|------------|
| Wasn't aware of it | 5.25% 17 |
| Aware of it, but hardly ever use it | 38.27% 124 |
| Use it once every few months | 19.75% 64 |
| Use it at least once a month. | 14.81% 48 |
| Use it several times a month. | 21.91% 71 |
| TOTAL | 324 |

Q11 We are currently considering a new pavilion at Surrenden Field, would you support this project?



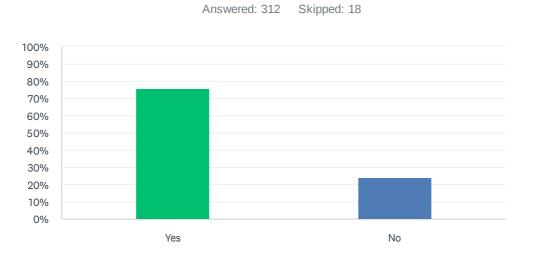
| ANSWER CHOICES | RESPONSES | |
|----------------|-----------|-----|
| Yes | 78.55% | 238 |
| No | 21.45% | 65 |
| TOTAL | | 303 |

Q12 With regards Bell Lane public toilets, are you aware that there are public toilets at Bell Lane? If so, do you use them?



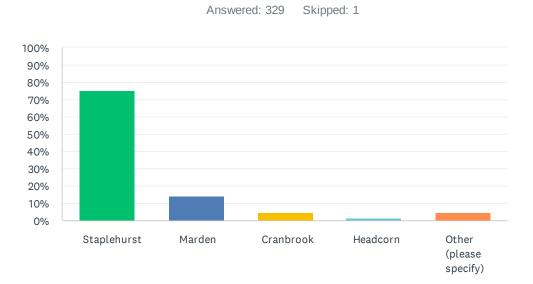
| ANSWER CHOICES | RESPONSES | |
|---|-----------|-----|
| I am aware there are public toilets - and I make use of them. | 27.30% | 89 |
| I am aware there are public toilets - but don't use them. | 62.27% | 203 |
| I am not aware there are public toilets. | 10.43% | 34 |
| TOTAL | | 326 |

Q13 With regards Jubilee Field we are developing the 3G pitch project and car park, would you support improvements to the Skatepark



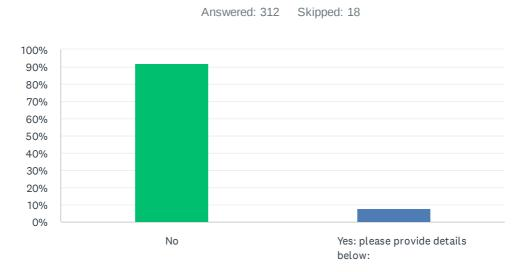
| ANSWER CHOICES | RESPONSES | |
|----------------|-----------|-----|
| Yes | 75.64% | 236 |
| No | 24.36% | 76 |
| TOTAL | | 312 |

Q14 Which NHS GP practice are you registered with?



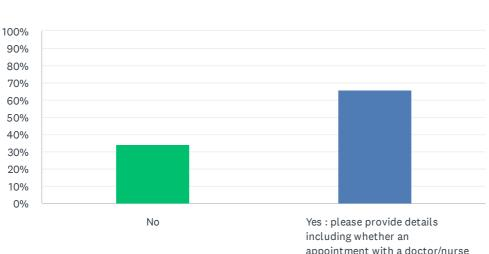
| ANSWER CHOICES | RESPONSES | |
|------------------------|-----------|----|
| Staplehurst | 75.38% 24 | 18 |
| Marden | 13.98% 4 | 16 |
| Cranbrook | 4.56% 1 | 15 |
| Headcorn | 1.52% | 5 |
| Other (please specify) | 4.56% 1 | 15 |
| TOTAL | 32 | 29 |

Q15 Have you experienced any difficulty registering with a local NHS GP practice? – YES/NO



| ANSWER CHOICES | RESPONSES | |
|------------------------------------|-----------|-----|
| No | 92.31% | 288 |
| Yes: please provide details below: | 7.69% | 24 |
| TOTAL | | 312 |

Q16 If you are registered with Staplehurst Health Centre, have you experienced any difficulties in getting an appointment with a health professional? - YES/NO

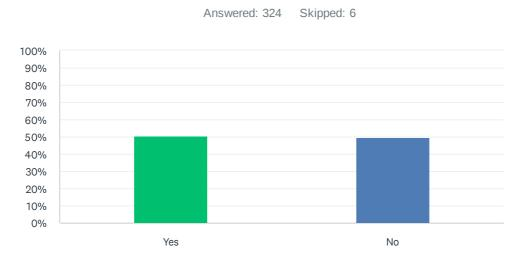


Answered: 266 Skipped: 64

> appointment with a doctor/nurse or another specialist was...

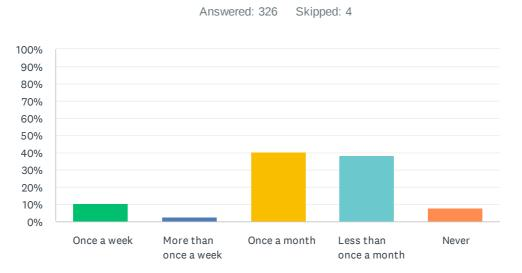
| ANSWER CHOICES | RESPON | ISES |
|---|--------|------|
| No | 34.21% | 91 |
| Yes : please provide details including whether an appointment with a doctor/nurse or another specialist was required: | 65.79% | 175 |
| TOTAL | | 266 |

Q17 Have you consulted the pharmacist in Staplehurst on a medical matter? YES/NO.



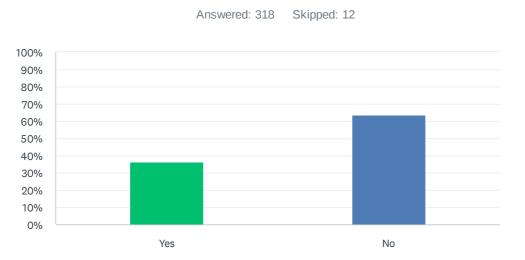
| ANSWER CHOICES | RESPONSES | |
|----------------|-----------|-----|
| Yes | 50.31% | 163 |
| No | 49.69% | 161 |
| TOTAL | | 324 |

Q18 How often do you use the pharmacy in The Parade?



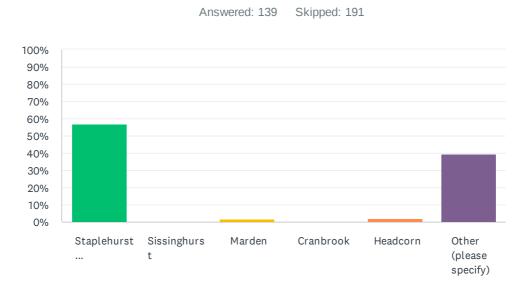
| ANSWER CHOICES | RESPONSES |
|------------------------|------------|
| Once a week | 10.74% 35 |
| More than once a week | 2.45% |
| Once a month | 40.49% 132 |
| Less than once a month | 38.34% 125 |
| Never | 7.98% 26 |
| TOTAL | 326 |

Q19 Are you registered with an NHS dentist? YES/NO.



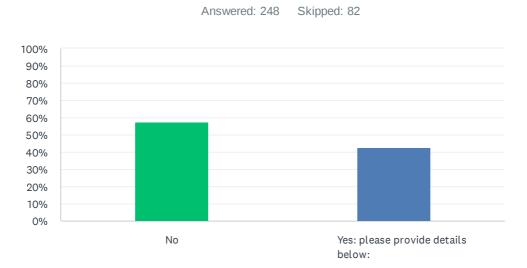
| ANSWER CHOICES | RESPONSES | |
|----------------|-----------|-----|
| Yes | 36.48% | 116 |
| No | 63.52% | 202 |
| TOTAL | | 318 |

Q20 If you are registered with an NHS dentist, where are you registered?



| ANSWER CHOICES | RESPONSES | |
|------------------------|-----------|-----|
| Staplehurst | 56.83% | 79 |
| Sissinghurst | 0.00% | 0 |
| Marden | 1.44% | 2 |
| Cranbrook | 0.00% | 0 |
| Headcorn | 2.16% | 3 |
| Other (please specify) | 39.57% | 55 |
| TOTAL | | 139 |

Q21 Have you experienced any difficulty registering with a local NHS dentist? – YES/NO



| ANSWER CHOICES | RESPONSES | |
|------------------------------------|-----------|-----|
| No | 57.26% | 142 |
| Yes: please provide details below: | 42.74% | 106 |
| TOTAL | | 248 |

Q21 Have you experienced any difficulty registering with a local NHS dentist? - YES/NO

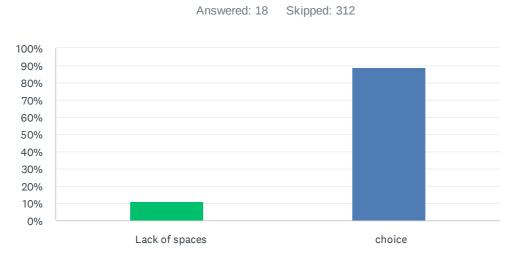
places gave Now service comment practice tried yes NHS went dentist taking NHS patients register None available NHS dentist locally private patients go private find Staplehurst years available Impossible one find one Local spaces

Q22 Does your household have primary school-age children? YES/NO.



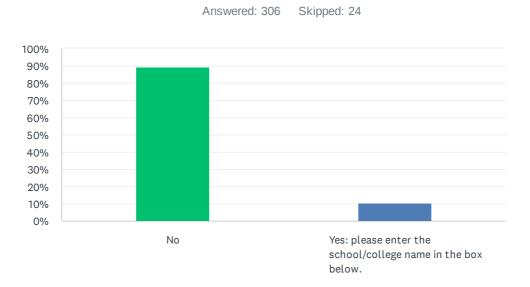
| ANSWER CHOICES | RESPONSES | |
|---|-----------|-----|
| No | 87.65% | 284 |
| Yes: please enter the school name in the box below. | 12.35% | 40 |
| TOTAL | | 324 |

Q23 If your children do not attend Staplehurst School is this due to



| ANSWER CHOICES | RESPONSES | |
|----------------|-----------|----|
| Lack of spaces | 11.11% | 2 |
| choice | 88.89% | 16 |
| TOTAL | | 18 |

Q24 Does your household have secondary school or college-age children?



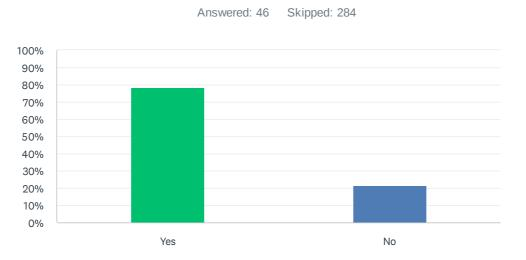
| ANSWER CHOICES | RESPONSES | |
|---|-----------|-----|
| No | 89.54% | 274 |
| Yes: please enter the school/college name in the box below. | 10.46% | 32 |
| TOTAL | | 306 |

Q24 Does your household have secondary school or college-age children?

School Oakwood Park Cranbrook Girls Grammer

Grammar School Mascalls College Maidstone

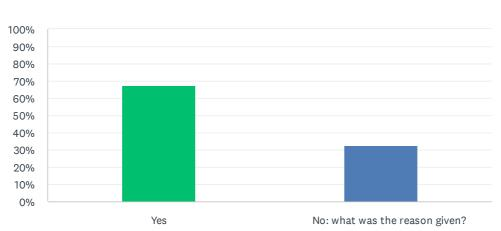
Q25 Did you have a choice of secondary school:



| ANSWER CHOICES | RESPONSES | |
|----------------|-----------|----|
| Yes | 78.26% | 36 |
| No | 21.74% | 10 |
| TOTAL | | 46 |

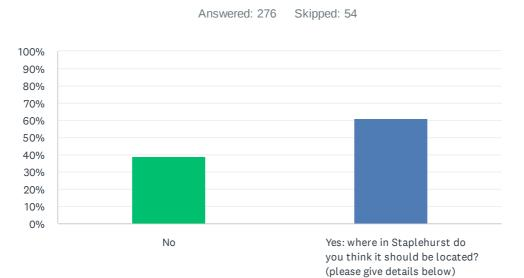
Q26 If yes, did you get your first choice:





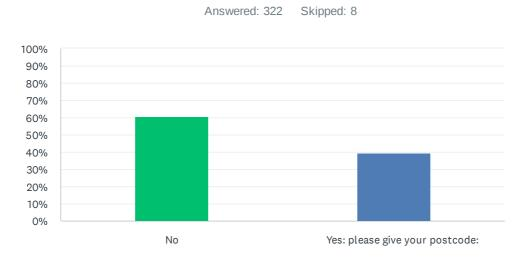
| ANSWER CHOICES | RESPONSES | |
|--------------------------------|-----------|----|
| Yes | 67.50% | 27 |
| No: what was the reason given? | 32.50% | 13 |
| TOTAL | | 40 |

Q27 Would you support Staplehurst having its own secondary school?



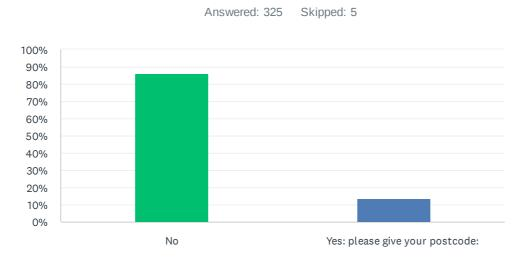
ANSWER CHOICESRESPONSESNo39.13%108Yes: where in Staplehurst do you think it should be located? (please give details below)60.87%168TOTAL276

Q28 Have you experienced surface water flooding at or near your home?



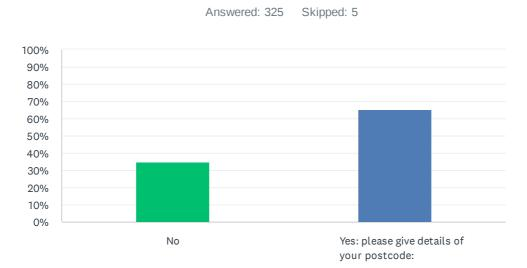
| ANSWER CHOICES | RESPONSES | |
|---------------------------------|-----------|-----|
| No | 60.56% | 195 |
| Yes: please give your postcode: | 39.44% | 127 |
| TOTAL | | 322 |

Q29 Have you experienced foul water (sewage) blockages or overflows at or near your home?



| ANSWER CHOICES | RESPONSES | |
|---------------------------------|-----------|-----|
| No | 86.15% | 280 |
| Yes: please give your postcode: | 13.85% | 45 |
| TOTAL | | 325 |

Q30 Have you experienced water supply interruptions e.g. loss of supply or low pressure at your home?



| ANSWER CHOICES | RESPONSES | |
|--|-----------|-----|
| No | 34.77% | 113 |
| Yes: please give details of your postcode: | 65.23% | 212 |
| TOTAL | | 325 |

Q31 Do you rely on public transport to get to work?

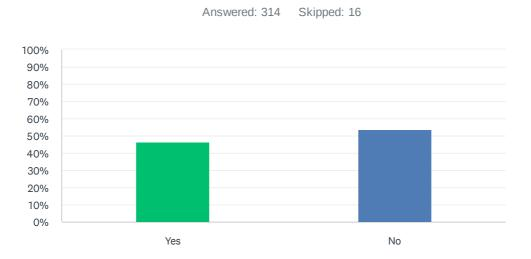


| ANSWER CHOICES | RESPONSES | |
|--|-----------|-----|
| No | 78.59% | 246 |
| Yes: please state destination, travelling by bus or train and whether the service provided meets your needs: | 21.41% | 67 |
| TOTAL | | 313 |

Q32 If you use public transport for other reasons, please state destination(s), frequency of use and whether the current service meets your needs:

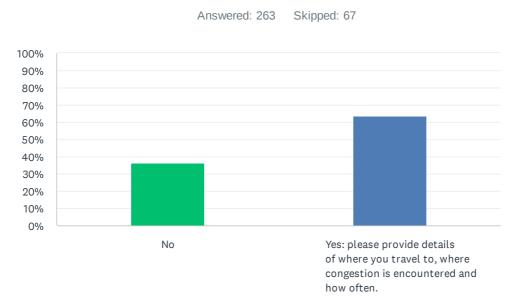
> Yes use bus Maidstone Canterbury later evening Use train travel London Shopping every months WORK Ashford Canterbury X N London monthly appointments OK often Tonbridge hour Cranbrook unreliable bus service Current service meets needs go Maidstone needs poor leisure school month Drive Train London mainly service fortnightly London social Maidstone Good Service Train Ashford bus adequate OCCASIONALLY frequent USE Sunday time Regularly Bus Maidstone infrequently Maidstone Cranbrook evening bus monthly Use train London Use bus infrequent evening cancelled good Hawkhurst times year weekends trips Excellent Weekly several times NOW Last bus Week per month Year Tonbridge Tunbridge Wells rarely

Q33 Do you use a car/motorcycle/bicycle to get to work or the railway station for onward travel?



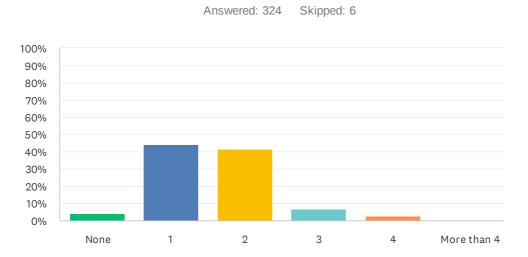
| ANSWER CHOICES | RESPONSES | |
|----------------|-----------|-----|
| Yes | 46.18% | 145 |
| No | 53.82% | 169 |
| TOTAL | | 314 |

Q34 Do you regularly experience traffic congestion on your route?



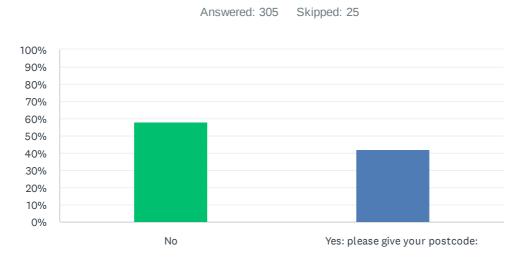
| ANSWER CHOICES | RESPONSES | |
|--|-----------|-----|
| No | 36.12% | 95 |
| Yes: please provide details of where you travel to, where congestion is encountered and how often. | 63.88% | 168 |
| TOTAL | | 263 |

Q35 How many cars are there in your household?



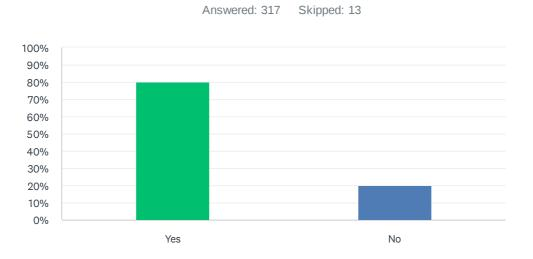
| ANSWER CHOICES | RESPONSES | |
|----------------|-----------|-----|
| None | 4.01% | 13 |
| 1 | 44.14% | 143 |
| 2 | 41.67% | 135 |
| 3 | 7.10% | 23 |
| 4 | 2.47% | 8 |
| More than 4 | 0.62% | 2 |
| TOTAL | | 324 |

Q36 Do you experience "rat running" through estate roads by vehicles seeking to avoid the Headcorn/Marden Road traffic lights



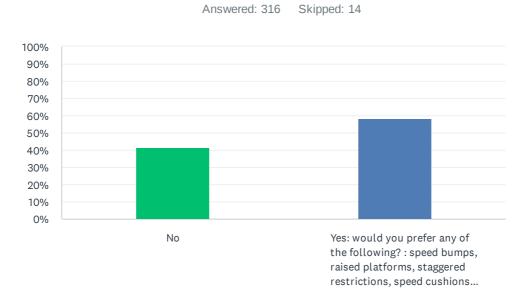
| ANSWER CHOICES | RESPONSES | |
|---------------------------------|-----------|-----|
| No | 58.03% | 177 |
| Yes: please give your postcode: | 41.97% | 128 |
| TOTAL | | 305 |

Q37 Would you support a 20-mph speed limit zone on estate roads in Staplehurst?



| ANSWER CHOICES | RESPONSES | |
|----------------|-----------|-----|
| Yes | 79.81% | 253 |
| No | 20.19% | 64 |
| TOTAL | | 317 |

Q38 Would you support the introduction of traffic calming measures on estate roads?

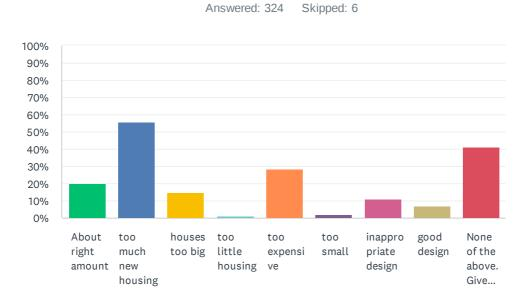


| ANSWER CHOICES | RESPON | ISES |
|---|--------|------|
| No | 41.46% | 131 |
| Yes: would you prefer any of the following? : speed bumps, raised platforms, staggered restrictions, speed cushions please state below. | 58.54% | 185 |
| TOTAL | | 316 |

Q38 Would you support the introduction of traffic calming measures on estate roads?

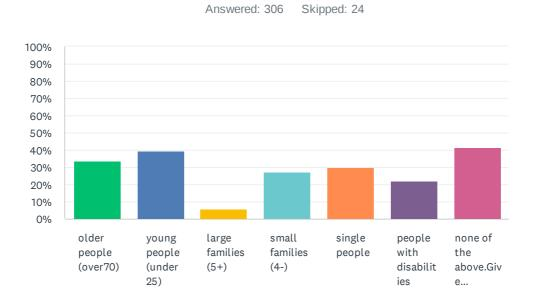
traffic Anything slow Raised platforms staggered None roads slow Staggered restrictions speed humps Raised platforms restrictions Speed bumps speed limit comment needs Speed cushions x parking traffic calming speed platforms staggered restrictions

Q39 What do you think about the houses that have been built in Staplehurst over the last 10 years? Please check all that apply.



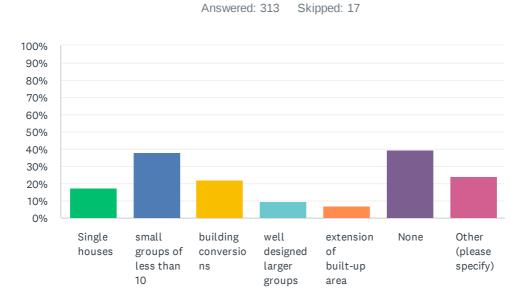
ANSWER CHOICES RESPONSES 20.06% 65 About right amount 55.56% 180 too much new housing 14.51% 47 houses too big 1.23% 4 too little housing 28.40% 92 too expensive 7 2.16% too small 11.11% 36 inappropriate design 6.79% 22 good design 41.05% 133 None of the above. Give details: Total Respondents: 324

Q40 Looking forward what housing do you think Staplehurst needs? Please check all that apply



| ANSWER CHOICES | RESPONSES | |
|---------------------------------|-----------|-----|
| older people (over70) | 33.66% | 103 |
| young people (under 25) | 39.22% | 120 |
| large families (5+) | 5.88% | 18 |
| small families (4-) | 27.12% | 83 |
| single people | 29.74% | 91 |
| people with disabilities | 21.90% | 67 |
| none of the above.Give details: | 41.50% | 127 |
| Total Respondents: 306 | | |

Q41 What type of future development do you think would be suitable for Staplehurst? Please check all that apply.

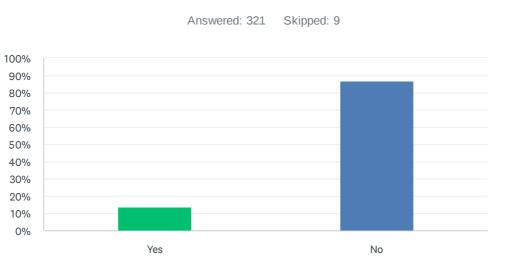


ANSWER CHOICES RESPONSES 17.25% 54 Single houses 37.70% 118 small groups of less than 10 22.36% 70 building conversions 9.58% 30 well designed larger groups 6.71% 21 extension of built-up area 39.62% 124 None 23.96% 75 Other (please specify) Total Respondents: 313

Q42 Staplehurst Parish Council is considering the creation of a Green Strategy for our community. We want to hear what is important to you.

> cars new builds NeW green belt Maintaining Group people Protection gardens Yes solar panels development wildlife areas planting Keep green spaces building Tree planting trees parking walking environment green spaces fly tipping Recycling Green areas Less clearing green public litter etc encourage sustainable housing hedges countryside natural Keeping Open spaces important protection countryside Better used

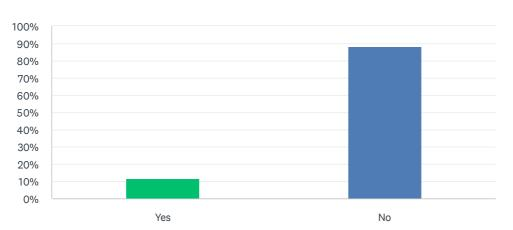
Q43 solar panels



| ANSWER CHOICES | RESPONSES |
|------------------------|------------|
| Yes | 13.71% 44 |
| No | 86.60% 278 |
| Total Respondents: 321 | |

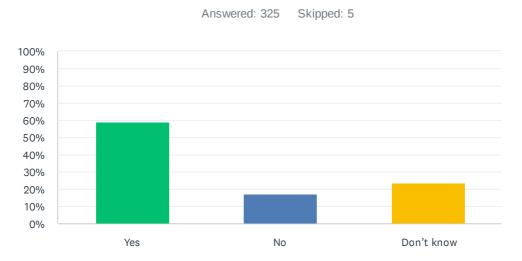
Q44 Heat pump for hot water and/or home heating

Answered: 313 Skipped: 17



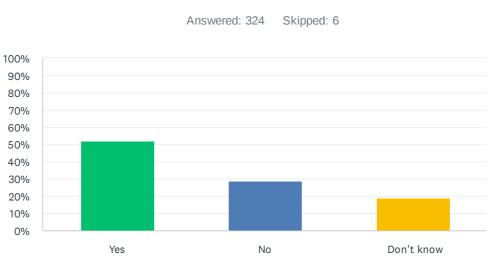
| ANSWER CHOICES | RESPONSES | |
|----------------|-----------|-----|
| Yes | 11.82% | 37 |
| No | 88.18% | 276 |
| TOTAL | | 313 |

Q45 Loft insulation to a depth of 200mm (8 inches)



| ANSWER CHOICES | RESPONSES | |
|----------------|-----------|-----|
| Yes | 59.08% | 192 |
| No | 17.23% | 56 |
| Don't know | 23.69% | 77 |
| TOTAL | | 325 |

Q46 Cavity wall insulation



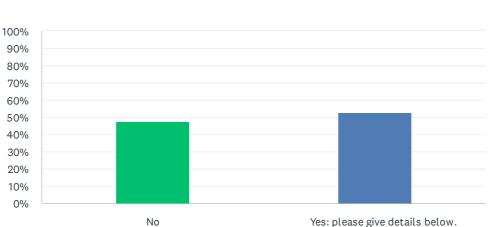
| ANSWER CHOICES | RESPONSES | |
|----------------|-----------|-----|
| Yes | 51.85% | 168 |
| No | 29.01% | 94 |
| Don't know | 19.14% | 62 |
| TOTAL | | 324 |

Q47 A charging point for electric vehicles



| ANSWER CHOICES | RESPONSES | |
|---|-----------|-----|
| Yes | 16.51% | 53 |
| No: do you have off-street parking suitable to fit a charging point. Plese state yes or no below. | 83.49% | 268 |
| TOTAL | | 321 |

Q48 Have you witnessed or experienced first-hand anti-social behaviour e.g. damage to property, cars, graffiti, noise, aggressive behaviour in the last year



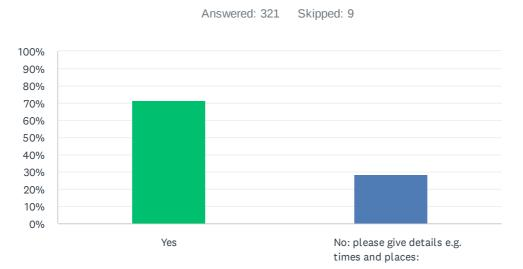
Answered: 319 Skipped: 11

| ANSWER CHOICES | RESPONSES | |
|---------------------------------|-----------|-----|
| No | 47.34% | 151 |
| Yes: please give details below. | 52.66% | 168 |
| TOTAL | | 319 |

Q48 Have you witnessed or experienced first-hand anti-social behaviour e.g. damage to property, cars, graffiti, noise, aggressive behaviour in the last year

> young people Aggressive behaviour door adults outside Litter people night Eggs thrown station youths noise aggressive behaviour Speeding windows kids walking comment village Noise shops catapults dogs car group youths damage Young park neighbours driving Fly tipping road estate Egg property Sainsburys birds around leave Children Graffiti throwing around shops house Groups

Q49 Do you feel safe walking around Staplehurst on your own?

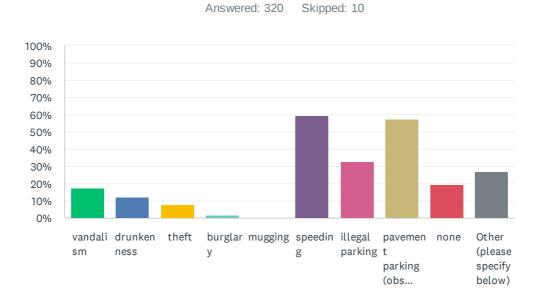


| ANSWER CHOICES | RESPONSES | |
|--|-----------|-----|
| Yes | 71.65% | 230 |
| No: please give details e.g. times and places: | 28.35% | 91 |
| TOTAL | | 321 |

Q49 Do you feel safe walking around Staplehurst on your own?

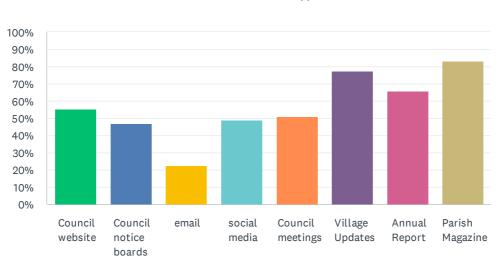
late night feel safe Yes Mostly estate behaviour Walking groups day unsafe station groups youths dark area night OK day evenings Wary parade youths ok time village dark anywhere Road Day time around shop

Q50 Have you experienced any of the following crimes in Staplehurst in the last year?



| ANSWER CHOICES | RESPONSES | |
|--|-----------|-----|
| vandalism | 17.19% | 55 |
| drunkenness | 12.19% | 39 |
| theft | 8.13% | 26 |
| burglary | 1.56% | 5 |
| mugging | 0.00% | 0 |
| speeding | 59.69% | 191 |
| illegal parking | 32.50% | 104 |
| pavement parking (obstructing disabled access) | 57.50% | 184 |
| none | 19.69% | 63 |
| Other (please specify below) | 26.88% | 86 |
| Total Respondents: 320 | | |

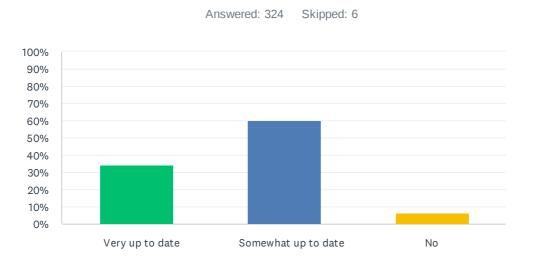
Q51 Below are the ways Staplehurst Parish Council communicates with people in the area. Please let us know which you are aware of. Please choose as many options as applicable.



Answered: 306 Skipped: 24

| ANSWER CHOICES | RESPONSES | |
|------------------------|-----------|-----|
| Council website | 55.23% | 169 |
| Council notice boards | 47.06% | 144 |
| email | 22.88% | 70 |
| social media | 48.69% | 149 |
| Council meetings | 50.98% | 156 |
| Village Updates | 77.12% | 236 |
| Annual Report | 66.01% | 202 |
| Parish Magazine | 83.33% | 255 |
| Total Respondents: 306 | | |

Q52 Do you feel that you are kept up to date by Staplehurst Parish Council about issues, services and events?



| ANSWER CHOICES | RESPONSES | |
|------------------------|-----------|-----|
| Very up to date | 33.95% | 110 |
| Somewhat up to date | 59.88% | 194 |
| No | 6.48% | 21 |
| Total Respondents: 324 | | |

Q53 What one thing could Staplehurst Parish Council change or improve to communicate better with you in the future?

know social media presence website Updates Parish village update want magazine hear COUNCIL Looking VIIIage Improve USE Inform Happy sign communication use social media GOOD Parish Magazine email Regular social media public meetings think Facebook ok residents current post survey updates Email newsletter interested parish council newsletters Nothing